

Frankfurt School FS-UNEP Collaborating Centre for Climate & Sustainable Energy Finance

SIGIARIOIC

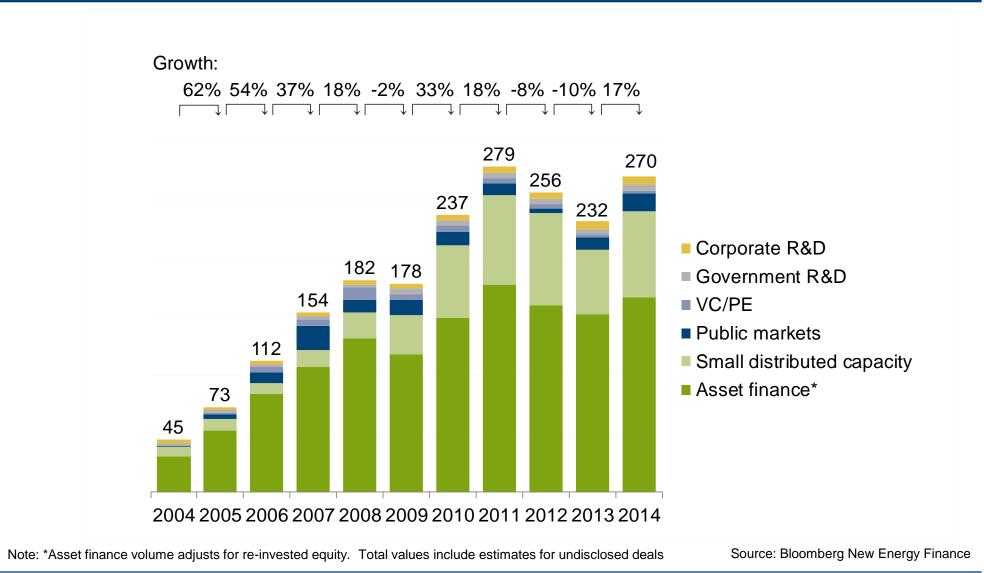
GLOBAL TRENDS IN RENEWABLE ENERGY INVESTMENT 2015

Chart Pack

GLOBAL NEW INVESTMENT IN RENEWABLE ENERGY BY ASSET CLASS, 2004–14 (\$BN)

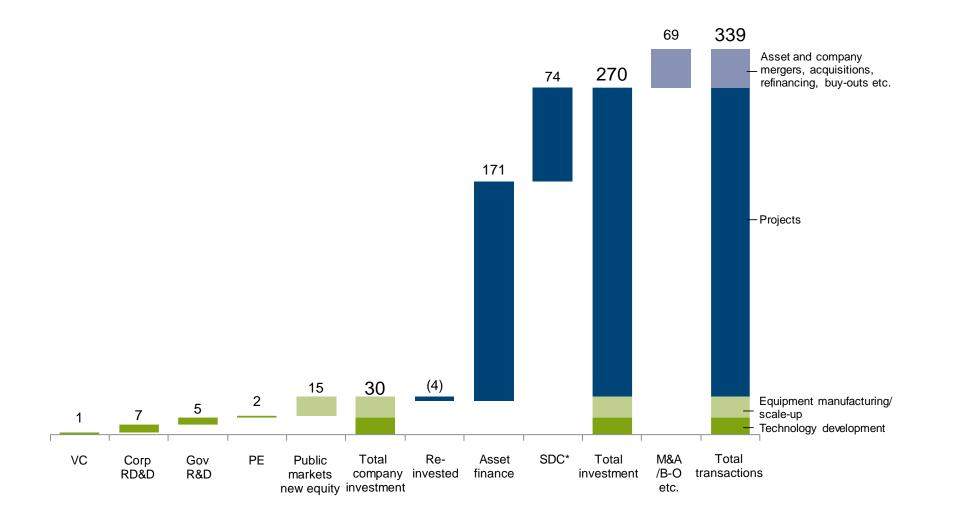


Frankfurt School UNEP Collaborating Centre for Climate & Sustainable Energy Finance



Bloomberg

GLOBAL TRANSACTIONS IN RENEWABLE ENERGY, 2014 (\$BN) 2014 (\$BN) Frankfurt School UNEP Collaborating Centre for Climate & Sustainable Energy Finance



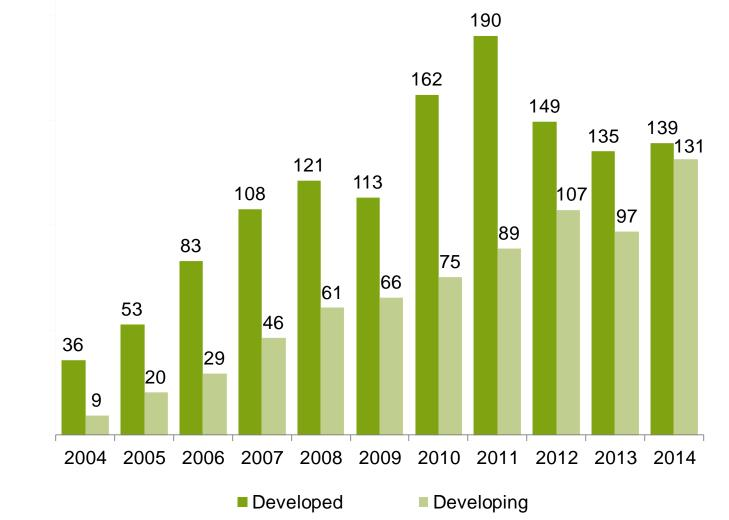
Note: SDC = small distributed capacity. Total values include estimates for undisclosed deals. Figures may not add up exactly to totals, due to rounding.

Source: Bloomberg New Energy Finance; UNEP

GLOBAL NEW INVESTMENT IN RENEWABLE ENERGY: DEVELOPED VS. DEVELOPING, 2004–14(\$BN)



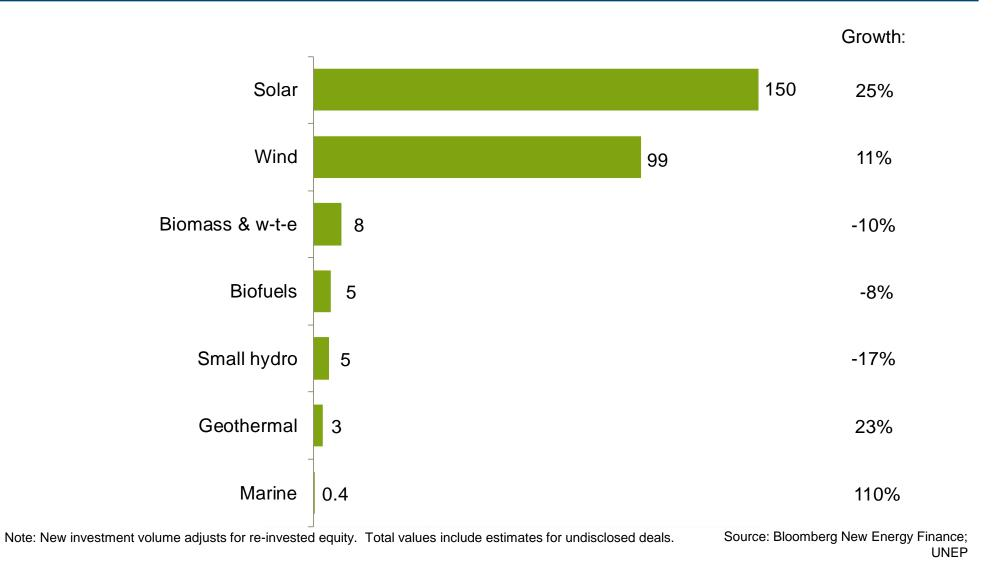
Frankfurt School UNEP Collaborating Centre for Climate & Sustainable Energy Finance



Note: New investment volume adjusts for re-invested equity. Total values include estimates for undisclosed deals. Developed volumes are based on OECD countries excluding Mexico, Chile, and Turkey.

Source: Bloomberg New Energy Finance; UNEP

GLOBAL NEW INVESTMENT IN RENEWABLE ENERGY BY SECTOR, 2014 AND GROWTH ON 2013 (\$BN)



Frankfurt School

UNEP Collaborating Centre

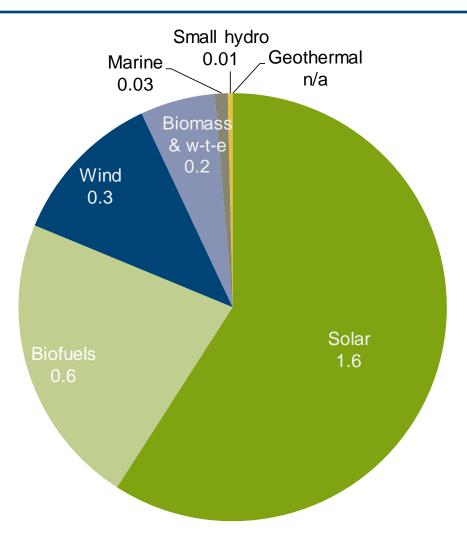
for Climate & Sustainable Energy Finance

UNE

VC/PE NEW INVESTMENT IN RENEWABLE ENERGY BY SECTOR, 2014 (\$BN)



Frankfurt School UNEP Collaborating Centre for Climate & Sustainable Energy Finance



Note: VC/PE new investment excludes PE buy-outs. Total values include estimates for undisclosed deals.

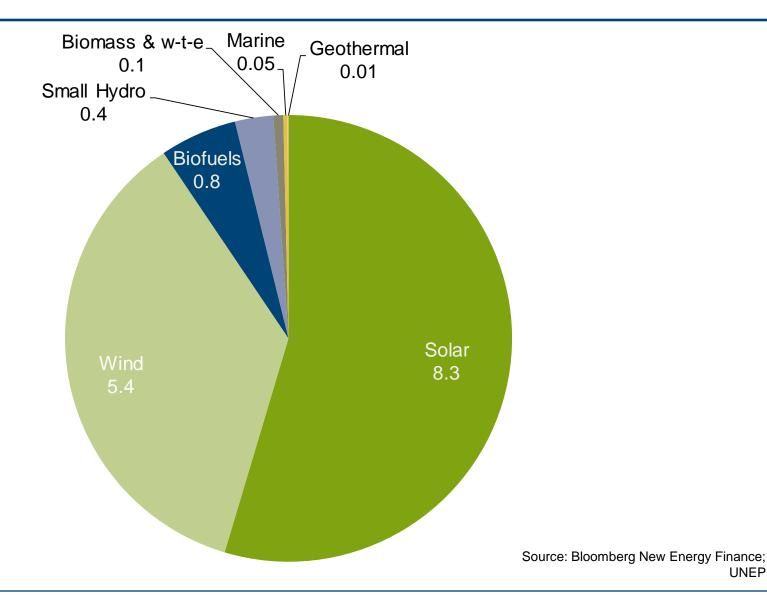
Source: Bloomberg New Energy Finance; UNEP



PUBLIC MARKETS NEW INVESTMENT IN RENEWABLE ENERGY BY SECTOR, 2014 (\$BN)



Frankfurt School **UNEP Collaborating Centre** for Climate & Sustainable Energy Finance

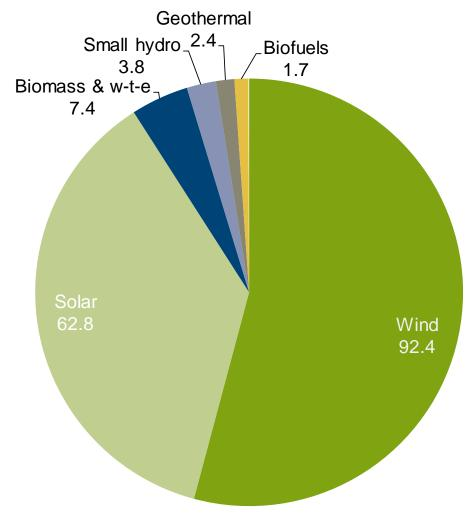


UNEP

ASSET FINANCE OF NEW-BUILD RENEWABLE ENERGY ASSETS BY SECTOR, 2014 (\$BN)



Frankfurt School UNEP Collaborating Centre for Climate & Sustainable Energy Finance



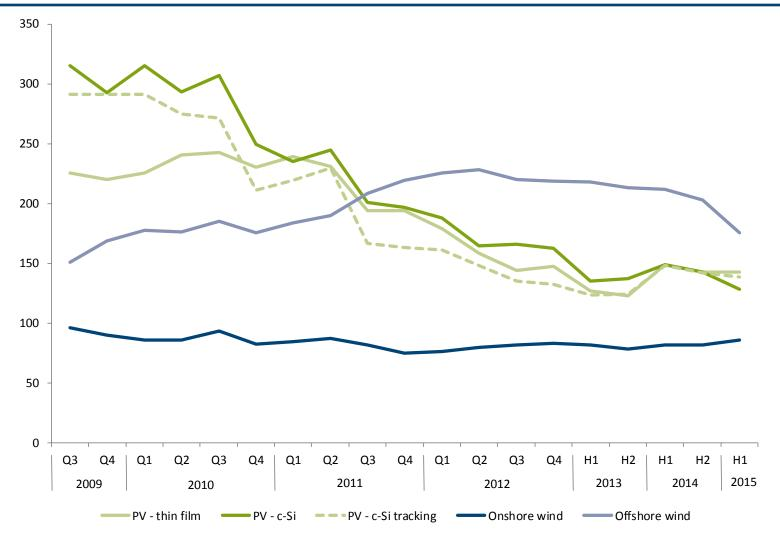
Note: Small distributed solar is not included under asset finance. Total values include estimates for undisclosed deals. Source: Bloomberg New Energy Finance; UNEP



GLOBAL AVERAGE LEVELISED COST OF ELECTRICITY FOR WIND AND PV, Q3 2009 TO H1 2015, \$ PER MWH



Frankfurt School UNEP Collaborating Centre for Climate & Sustainable Energy Finance



Note: PV-c-Si stands for crystalline silicon photovoltaics

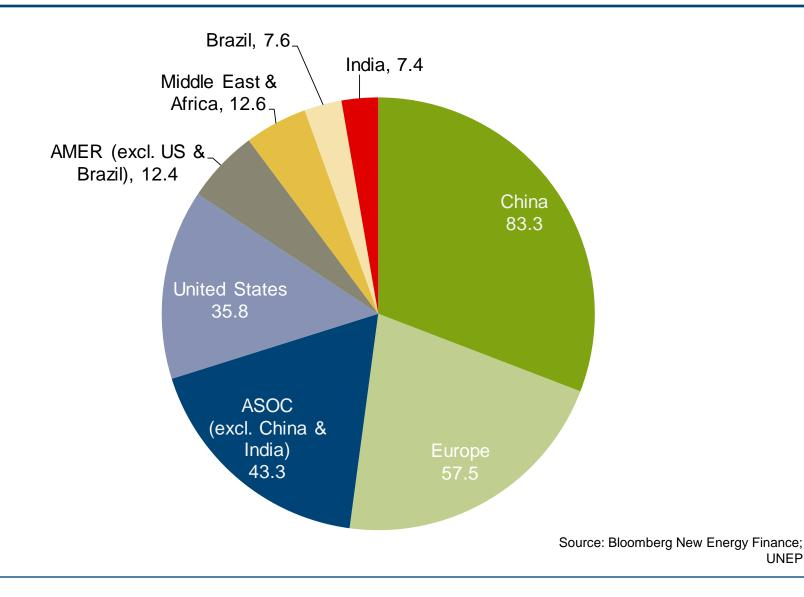
Source: Bloomberg New Energy Finance



GLOBAL NEW INVESTMENT IN RENEWABLE ENERGY BY REGION, 2014 (\$BN)



Frankfurt School UNEP Collaborating Centre for Climate & Sustainable Energy Finance



UNEP

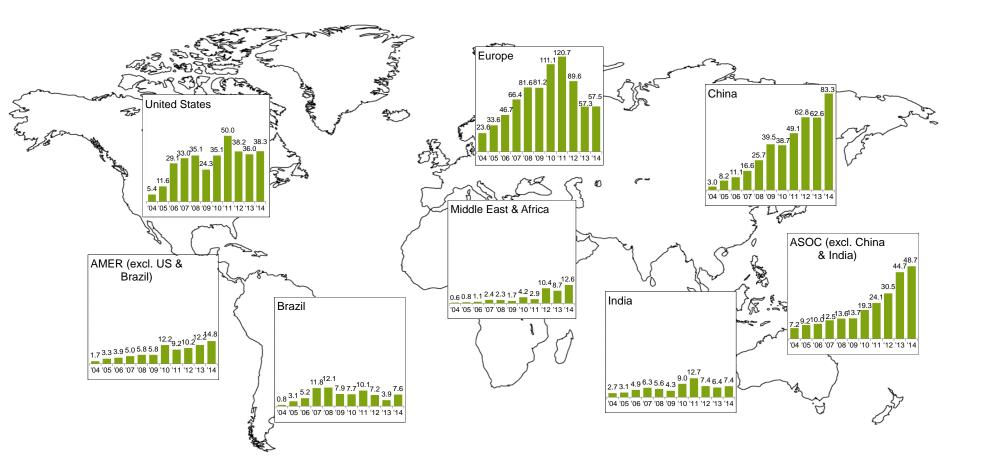
Bloo

NEW ENERGY FINANCE

GLOBAL NEW INVESTMENT IN RENEWABLE ENERGY BY REGION, 2004–14 (\$BN)



Frankfurt School UNEP Collaborating Centre for Climate & Sustainable Energy Finance



Source: Bloomberg New Energy Finance; UNEP

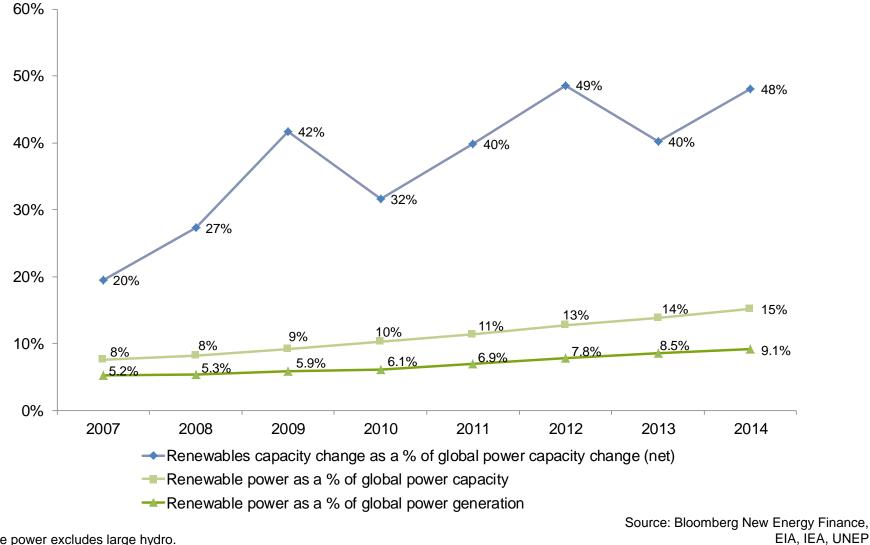
Note: New investment volume adjusts for re-invested equity. Total values include estimates for undisclosed deals.



RENEWABLE POWER GENERATION AND CAPACITY AS A PROPORTION OF GLOBAL POWER, 2007–14 (%)



Frankfurt School UNEP Collaborating Centre for Climate & Sustainable Energy Finance



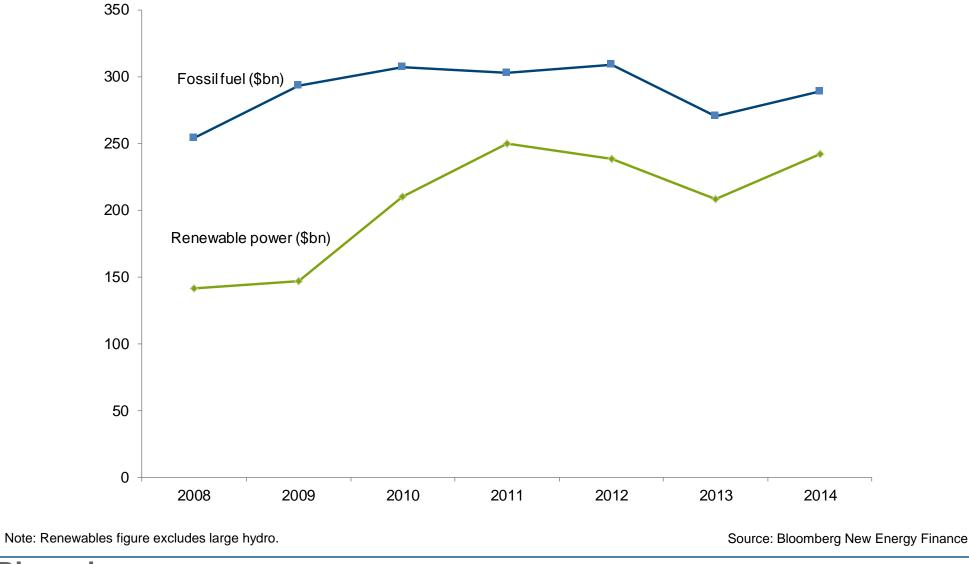
Note: Renewable power excludes large hydro.



RENEWABLE POWER INVESTMENT VERSUS GROSS FOSSIL-FUEL POWER INVESTMENT, 2008-14 (\$BN)



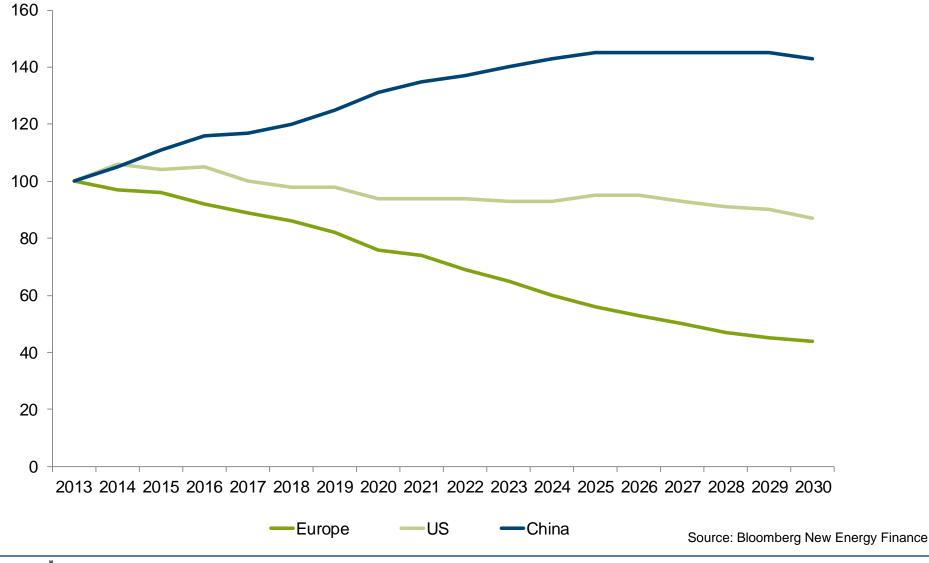
Frankfurt School UNEP Collaborating Centre for Climate & Sustainable Energy Finance



INDEXED POWER SECTOR CO2 EMISSIONS, 2013-30, MILLION TONNES OF CO2



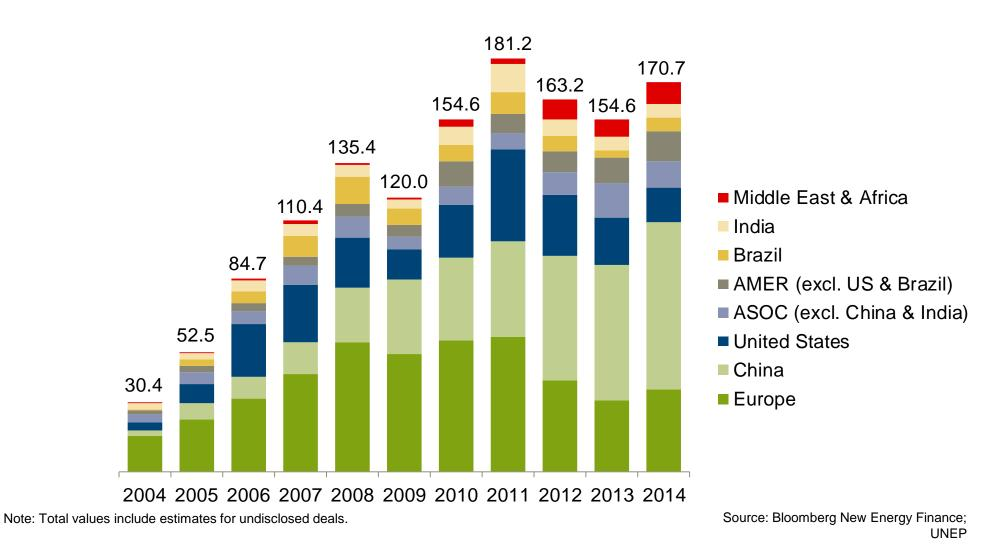
Frankfurt School UNEP Collaborating Centre for Climate & Sustainable Energy Finance



ASSET FINANCE NEW INVESTMENT IN RENEWABLE ENERGY BY REGION, 2004–14 (\$BN)



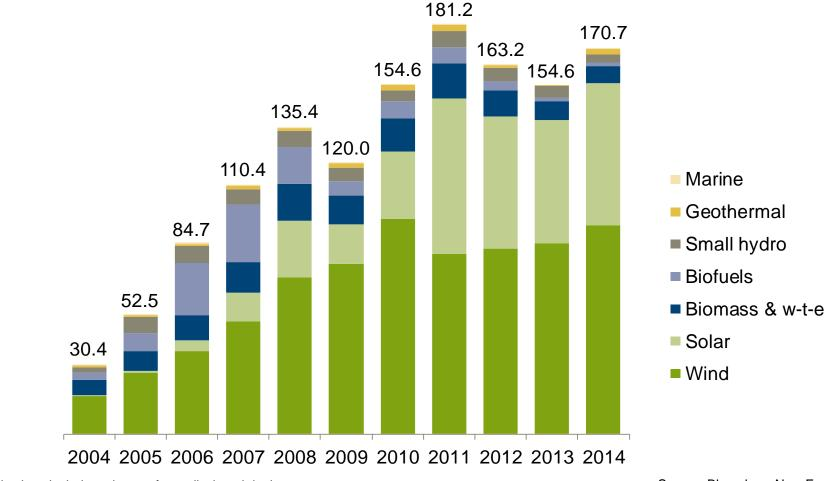
Frankfurt School UNEP Collaborating Centre for Climate & Sustainable Energy Finance



ASSET FINANCE NEW INVESTMENT IN RENEWABLE ENERGY BY SECTOR, 2004–14 (\$BN)



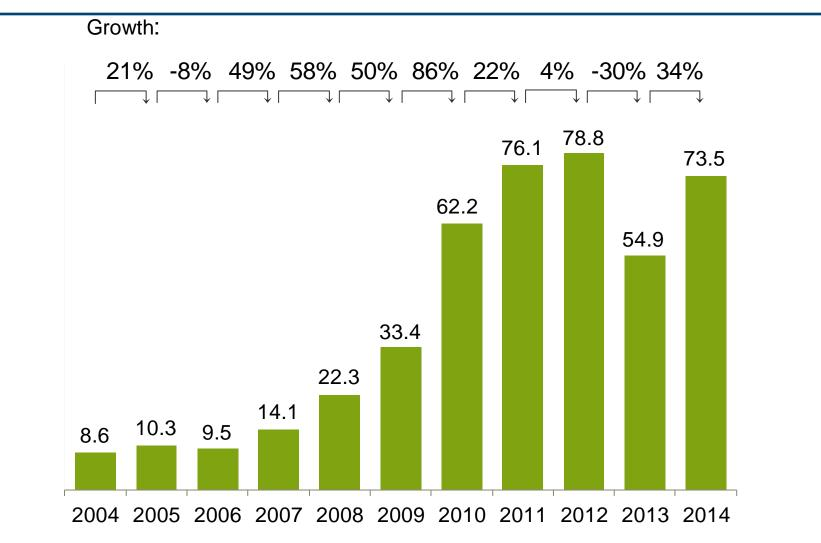
Frankfurt School UNEP Collaborating Centre for Climate & Sustainable Energy Finance



Note: Total values include estimates for undisclosed deals.

Source: Bloomberg New Energy Finance; UNEP

SMALL DISTRIBUTED CAPACITY INVESTMENT, 2004–14 (\$BN) Frankfurt School UNEP Collaborating Centre for Climate & Sustainable Energy Finance



Note: Represents investments in solar PV projects with capacities below 1MW.

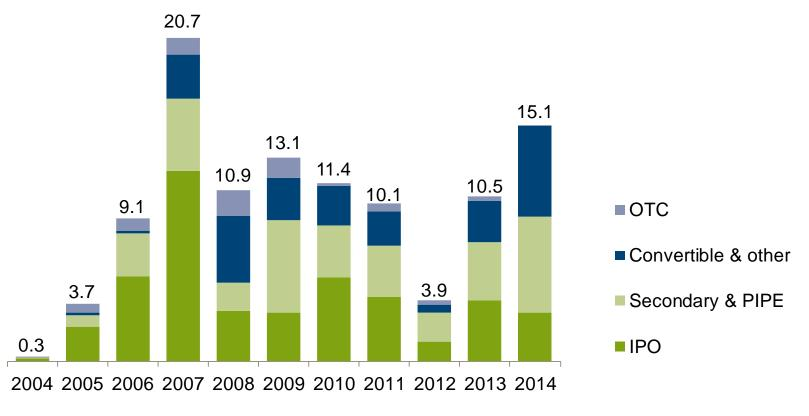
Source: Bloomberg New Energy Finance, various industry sources



PUBLIC MARKET NEW INVESTMENT IN RENEWABLE ENERGY BY STAGE, 2004–14 (\$BN)



Frankfurt School UNEP Collaborating Centre for Climate & Sustainable Energy Finance

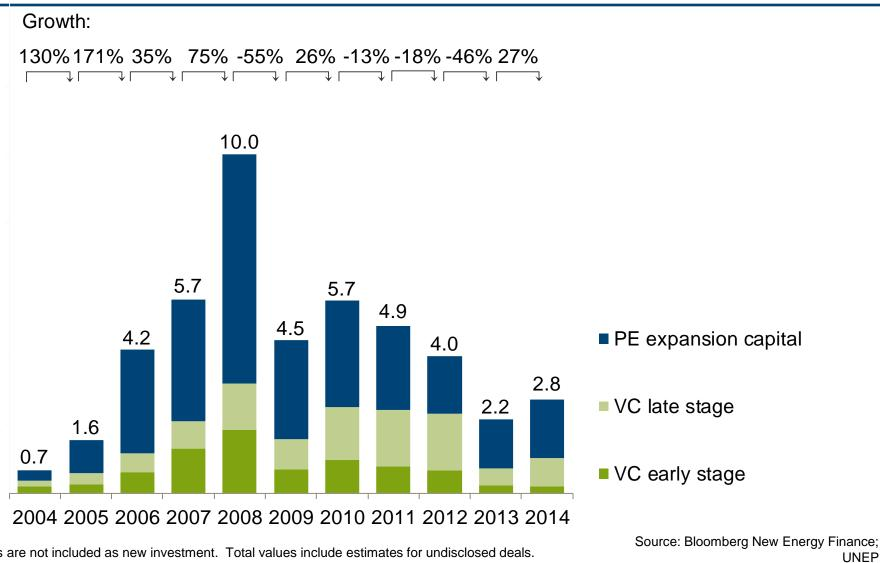


Note: PIPE = private investment in public equity, OTC = over-the-counter

VC/PE NEW INVESTMENT IN RENEWABLE ENERGY BY STAGE, 2004–14 (\$BN)



Frankfurt School UNEP Collaborating Centre for Climate & Sustainable Energy Finance

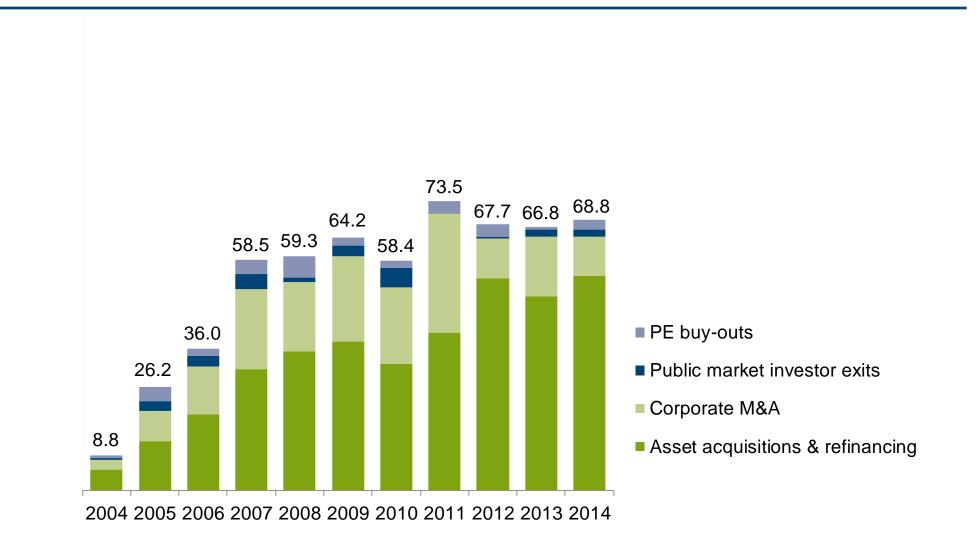


Note: Buy-outs are not included as new investment. Total values include estimates for undisclosed deals.

ACQUISITION TRANSACTIONS IN RENEWABLE ENERGY BY TYPE, 2004–14 (\$BN)



Frankfurt School UNEP Collaborating Centre for Climate & Sustainable Energy Finance



Note: Total values include estimates for undisclosed deals.

Source: Bloomberg New Energy Finance

For more information, contact:

Frankfurt School – UNEP Collaborating Centre for Climate & Sustainable Energy Finance

Frankfurt School of Finance & Management Sonnemannstrasse 9-1 1 60314 Frankfurt/ Main Germany

Tel: +49 69 154008-647 E-mail: unep@fs.de

www.unep.fr/energy/finance www.fs-unep-centre.org Bloomberg New Energy Finance Bloomberg LP City Gate House 39-45 Finsbury Square London EC2A 1PQ email: info@bnef.com www.bnef.com







Frankfurt School

UNEP Collaborating Centre for Climate & Sustainable Energy Finance